



Power Supplies





MAIN FEATURES:

- 3.5W to 5W Small Compact Size PCB Mount
- Two Isolated Outputs Regulated
- Output Voltage Accuracy: see table .
- Input Range: 85VAC 265VAC/47-63Hz Or 120VDC 370VDC
- Very Low Standby Power Consumption < 0.2W
- · High Energetic Efficiency: Meets the requirements of Energy Star and the EC Code of Conduct
- Encapsulated Design and same footprint as El30 Transformer: Upgrade your Application without redesigning the PCB
- Safety: Meets all requirements of IEC/EN61558-2-16, IEC/EN60335-1, IEC/EN62368-1, IEC/EN60950-1, UL60950-1, CAN/CSA C22.2 No. 60950-1-07, CE, VDE, ENEC Mark
- Materials: Uses UL 94-VO Plastic and Resin
- EMC: Conducted and Radiated Emission conform to EN55014, EN55032, CLASS B, IEC/N61000-3-2 CLASS A, EN61000-3-3
- Immunity Conforms To EN61000-4-2, IEC/EN61000-4-3, EN61000-4-4, EN61000-4-5, EN61000-4-6, EN61000-4-11
- Operating Altitude Up To 5000 meter











DATA SHEET

Reference	Output 1 Output 2 (DC Volts)	Output 1 Output 2 (DC mA)	Output Power (W)	Output 1 Output 2 accuracy	Efficiency (%)	Ta (°C)
47252	5 5	350(600 max) 350 max	3.5	<u>+</u> 3% <u>+</u> 5%	66	+60
47254	12 12	165(300 max) 165 max	4	<u>+</u> 2% <u>+</u> 5%	72	+60
47255	15 15	135(200 max) 135 max	4	<u>+</u> 2% <u>+</u> 5%	73	+60
47257	5 12	400(600 max) 170 max	4	<u>+</u> 2% <u>+</u> 5%	68	+60
47258	18 8	150(200 max) 150 max	4	<u>+</u> 4% + 5%	72	+60

NOTE: Other output voltage are available upon request

Please refer to MYRRA's website and catalogue for MYRRA SMPS application notes.

The information contained in this document is subject to change without notice.

www.mvrra.com www.mvrra-powersupplies.com contact us: contact@mvrra.com



Power Supplies

Model : Two Is	solated Outputs 3.5 TO 5W	Specifications	
Wiodel . Two is	l	Specifications	
	Rated Input Voltage	100~240 VAC or 140VDC-340VDC	
	Input Voltage Range	85~265VAC or 120VDC-370VDC	
AC Input	Input Frequency Range	47Hz~63Hz	
Characteristics	Rated AC Input Frequency	50/60Hz	
	Input Current	0.2A Max@85VAC~265VAC, at full load	
	Standby Power	0.2W Max (Meets the requirements of Energy Star and the EC Code Of Conduct)	
	Output Voltage Accuracy	See table	
DC Output Characteristics	Cross-Load Regulation	See P/N specification	
	Turn On Delay	2S max @ 85VAC~265VAC input and DC output with full load	
	Efficiency	See table (meets the requirements of Energy Star and the EC Code Of Conduct)	
	Over Current Protection	The power supply shall automatically protect. The power supply shall auto-recovery normal operation after the fault is removed. No excessive heat, odour, or plastic deformation shall occur, with no safety hazard	
Protection Characteristics	Output Short Circuit Protection	The power supply shall withstand a continuo output short without damage for 24 hours. T short may be applied before power on, or aft power on. The power supply shall resume normal operation after the short is removed, no excessive heat, odour, or plastic deformation shall occur, with no safety hazar	
	Over Temperature Protection	The power supply shall shut down when the junction temperature of PWM controller exceeds the thermal shutdown temperature, typically 140°C ±10°C	
Environmental	Operation Temperature	-25°C~ +Ta (see table)	
	Operation Humidity	10~90% RH (non condensing) @ full load	

Please refer to MYRRA's website and catalogue for MYRRA SMPS application notes.

The information contained in this document is subject to change without notice.

www.myrra.com www.myrra-powersupplies.com contact us: contact@myrra.com



Power Supplies

		rower supplies		
	Storage Temperature	-10°C to +35°C		
	Storage Humidity	< 75%RH		
	Dielectric Strength	Primary to Secondary: 4000VAC 5mA, 3 sec. Output1 to output2: 4000VAC 5mA, 3sec		
	Radiation	Meeting EN55032, EN55014, Class B. under 3dB margin		
	Conduction	Meets EN55032, EN55014, Class B. under 3dB margin		
	Harmonic Current Disturbance	Meets IEC/EN61000-3-2:2019, Class A		
Safety & EMC	Voltage Fluctuation And Flicker	Meets EN61000-3-3:2013		
Requirement	Electrostatic Discharge	Meets EN61000-4-2:2009 Contact Discharge ±4KV,Air Discharge ±8KV		
	RF Field Strength Susceptibility	Meets IEC/EN61000-4-3:2019		
	Electrical Fast Transient	Meets EN61000-4-4:2012, ±1KV		
		Meets EN61000-4-5:2014, ±1KV (line to line)		
	Lightning Surge	Note: surge level can be extended to 6KV with an external circuit – please refer to Myrra's website and catalogue for MYRRA SMPS application notes		
	Conducted Susceptibility	Meets EN61000-4-6:2014		
	Voltage Dips And Interruptions	Meets EN61000-4-11:2004		
	Safety Standards	Meets all requirements of Meets all requirements of: UL60950-1,CAN/CSA C22.2 No.60950-1-07, IEC/EN62368-1 IEC/EN61558-2-16, IEC/EN60335-1, CE,VDE,ENEC Mark VDE Approval No. 40034334 UL Approval No. E345767		
Deliebility	MTBF	550K Hours Min. @230VAC input, 25deg.C Calculated in accordance with MIL-HDBK-217-F2		
Reliability Requirement	Burn-in-Test	The unit shall be burned in for 2~5hours under 230VAC input and DC with full load at an ambient temperature of 30~45 degrees C		
Net Weight	Approximately 30 grams per product unit			
Guarantee	This product is in accordance with the European RoHS & REACH directives			

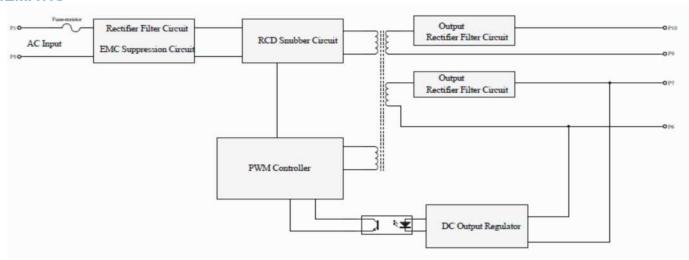
Please refer to MYRRA's website and catalogue for MYRRA SMPS application notes.

The information contained in this document is subject to change without notice.

www.myrra.com www.myrra-powersupplies.com contact us: contact@myrra.com



SCHEMATIC



DIMENSIONS AND PINOUT 6 PINS

• PRI:

Pins 1-5: AC or DC Input

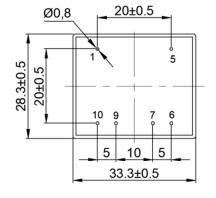
• SEC

Pin 6: DC Output 1 0V:

Pin 7: DC Output 1+V

Pin 9: DC Output 2 0V

Pin 10 : DC Output 2 + V



View From Pins Side

